Basler aviator

AREA SCAN CAMERAS





- 1 to 4 megapixels and up to 120 fps
- Brilliant CCD color with 12 bit image quality
- High speed thanks to Truesense four tap sensor technology
- Outstanding performance



Fast Readout and Sensitivity

The Basler aviator family is a series of high speed mainstream CCD cameras with Gigabit Ethernet and Camera Link interface and a very attractive price/performance ratio. It features mono and color camera models with resolutions of 1, 2 (4:3 and HDTV), and 4 megapixels with progressive scan readout and global shutter technology.

Superior image quality, even at high image capture rates, makes a convincing argument for this advanced camera family. Basler aviator cameras are equipped with Truesense KAI CCD sensor generation with four tap readout technology. These sensors are up to four times faster than standard CCD sensors of the same resolution. With the aviator, Basler has applied the unique tap balancing competence we gained during the development of our earlier camera families such as the Basler pilot series, which also employs Truesense multi-tap sensors.



The Camera Link interface is the best way to integrate the full performance of the aviator's four tap Truesense sensors into your application with no bandwidth related delays. The Basler aviator GigE models benefit from our extensive experience designing and building GigE cameras and feature 100 meter cable length, easy integration and a cost-saving system layout.

Basler aviator cameras are an ideal fit for a variety of applications including semiconductor and electronics manufacturing, traffic applications (ITS), metrology, or medical imaging.

Your benefits include:

- Excellent linearity, dynamic range, and noise level
- The best tap balance by performing individual tap calibration during production
- More than 25 camera features such as auto-gain, auto-exposure or the signal input debouncer support easy system integration
- More than 100 megabytes of data per second and up to 100 meter cable length with GigE
- The widest bandwidth connection for maximum grabbing speed with Camera Link and compatibility with all common frame grabbers
- Additional opto-isolated I/Os for external devices (e.g., strobe) in the Camera Link models
- Rugged housing featuring safe locking connections and easy integration due to different mounting positions
- Field-proven pylon Camera Software Suite with both filter and performance drivers
- "GenlCam over Camera Link" or direct register access support
- Very attractive price/performance ratio

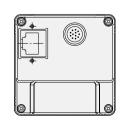
TECHNICAL DETAILS

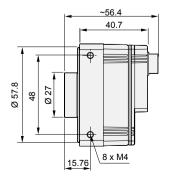
Specifications

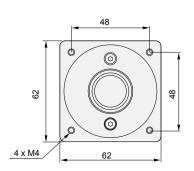


Basler aviator	avA1000-100gm/gc	avA1600-50gm/gc	avA1900-50gm/gc	avA2300-25gm/gc		
Camera						
Resolution (H x V pixels)	1024 × 1024	1600 x 1200	1920 x 1080	2330 x 1750		
Sensor	Truesense KAI-01050	Truesense KAI-02050	Truesense KAI-02150	Truesense KAI-04050		
Sensor Size (optical)	1/2"	2/3"	2/3"	1"		
Sensor Technology	Progressive Scan CCD, global shutter					
Pixel Size	5.5 µm x 5.5 µm					
Frame Rate	101 fps	55 fps	51 fps	26 fps		
Mono / Color	Mono / Color					
Video Output Format	Mono 8, Mono 12, Mono 12 Packed, YUV 4:2:2 Packed, YUV (4:2:2 (YUYV) Packed, Bayer GB 8, Bayer GB 12, Bayer GB 12 Packed					
Interface	Gigabit Ethernet (1000 Mbit/s)					
Synchronization	Via external trigger, via the Ethernet connection, or free-run					
Exposure Control	Via external trigger signal or programmable via the camera API					
Mechanical / Electrical						
Housing Size (L x W x H)	40.7 mm x 62 mm x 62 mm					
Housing Temperature	Up to 50 °C					
Lens Mount	C-mount					
Digital I/O	2 opto-isolated input / 4 opto-isolated output					
Power Requirements	12 VDC (±10%) via 12-pin Hirose connector					
Power Consumption (typical)	5.6 W	5.8 W	5.8 W	6.3 W		
Weight (typical)	<300 g					
Conformity	CE, FCC, IP30, RoHS					
Software / Driver						
Driver	Basler pylon Camera Software Suite or 3rd party GigE Vision Software					
Operating System	Windows, Linux - 32 bit and 64 bit					
Conformity	GigE Vision, GenlCam					

Dimensions (in mm)







Specifications are subject to change without prior notice. Latest specifications can be found on our website. Please visit www.baslerweb.com/manuals for the detailed camera User's Manual and www.baslerweb.com/thirdparty for information on third party software.

TECHNICAL DETAILS


Specifications

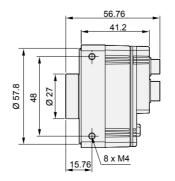


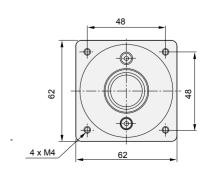
Basler aviator	avA1000-120km/kc	avA1600-65km/kc	avA1900-60km/kc	avA2300-30km/kc		
Camera						
Resolution (H x V pixels)	1024 x 1024	1600 x 1200	1920 x 1080	2330 x 1750		
Sensor	Truesense KAI-01050	Truesense KAI-02050	Truesense KAI-02150	Truesense KAI-04050		
Sensor Size (optical)	1/2"	2/3"	2/3"	1"		
Sensor Technology	Progressive Scan CCD, global shutter					
Pixel Size	5.5 µm x 5.5 µm					
Frame Rate	120 fps	67 fps	62 fps	31 fps		
Mono / Color	Mono / Color					
Pixel Format	Mono 8, Mono 10, Mono 12, Bayer GR 8, Bayer GR10, Bayer GR12					
Interface	Camera Link (base), single 26-pin MDR connector					
CL Pixel Clock	20, 32.5, 40, 48, or 65 MHz (selectable via software)					
CL Tap Geometry	1X-1Y, 1X2-1Y or 1X-2YE					
Synchronization	Via external trigger or free-run					
Exposure Control	Trigger width or timed					
Mechanical / Electrical						
Housing Size (L x W x H)	41.2 mm x 62 mm x 62 mm					
Housing Temperature	Up to 50 °C					
Lens Mount	C-mount					
I/O Ports	2 opto-isolated input / 1 opto-isolated output					
Power Requirements	12 VDC (±10%) via 6-pin Hirose connector					
Power Consumption (typical)	5.0 W	5.5 W	5.5 W	6.0 W		
Weight (typical)	<300 g					
Conformity	CE, FCC, IP30, RoHS					
Software Environment						
Driver	Basler pylon Camera Software Suite or 3rd party Camera Link Software					
API for Configuration	Register API for C and VB6 or Basler pylon C++ API					
Conformity	Camera Link, GenlCam					

Specifications are subject to change without prior notice. Latest specifications can be found on our website. Please visit www.baslerweb.com/manuals for the detailed camera User's Manual and www.baslerweb.com/thirdparty for information on third party software.

Dimensions (in mm)

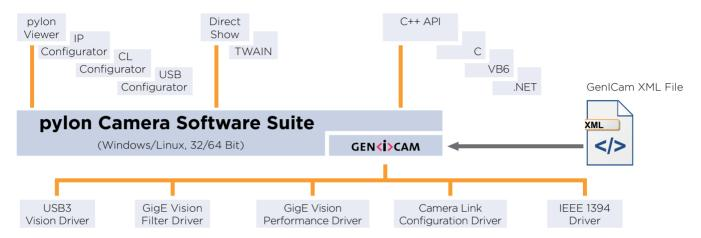






Basler pylon Camera Software Suite

The pylon Camera Software Suite operates with all Basler line scan and area scan cameras - no matter what interface they use. It offers stable, reliable and flexible data exchange between Basler cameras and PCs, at a very low CPU load.



The architecture of the pylon Camera Software Suite is based on GenlCam Technology, which offers you easy access to the newest camera models and the latest features. Changes to an existing camera device in your application essentially become a plug-and-play process.

An easy-to-use set of tools lets you configure the camera's interface. Use the **pylon Viewer** to set camera parameters, to capture and display images, and to evaluate the camera.

The pylon **USB3 Vision Driver** fully supports the USB3 Vision standard. It allows Basler USB 3.0 cameras to use the full speed and bandwidth of USB 3.0 for image transmission while reducing resource load and using off-the-shelf hardware components.

The pylon **GigE Vision Performance Driver** quickly separates incoming packets carrying image data from other traffic on the network and makes the data available for use by your vision application while requiring the lowest CPU resources. This driver can only be used with network cards that include specific Intel chipsets. The pylon **GigE Vision Filter Driver** supports all kinds of hardware, common GigE network cards, and GigE ports on your motherboard as well.

The pylon **IEEE 1394b Driver** gives you access to a well-established interface technology, and the pylon

Camera Link Configuration Driver offers comfortable access to all camera parameters of Basler's latest Camera Link families ace, aviator, and racer.

The pylon Camera Software Suite also contains a powerful SDK that supports any type of application development. The pylon package contains the following main modules. Each one can be individually selected/unselected during the installation process, preventing the installation of unneeded modules on your system:

- USB3 Vision Driver
- GigE Vision Filter Driver
- GigE Vision Performance Driver
- IEEE 1394 Driver
- Camera Link Serial Communication Driver
- pylon Viewer
- SDK for all cameras; C, C++, .NET (C#, VB.NET, ...), and VB6 (the 'pylon for Linux' version only supports the GigE interface via a C++ API)

The pylon Camera Software Suite can be downloaded for free at **www.baslerweb.com/pylon**. For more information on the installation process, refer to the pylon Installation Guide. The helpful pylon Release Notes contain all improvements and bug fixes since the first pylon version.

How Does Basler Measure and Define Image Quality?



Basler is leading the effort to standardize image quality and sensitivity measurement for cameras and sensors. We are giving the EMVA 1288 standard our strongest support because it describes a unified method to measure, compute, and present the specification parameters for cameras and image sensors. Our cameras are characterized and measured in 100% compliance with the EMVA 1288 standard. Measurement reports can be downloaded from our website.

How Does Basler Ensure Superior Quality and Reliable High Performance?

Our approach to quality assurance is rigorous: we continually audit all facets of our business to guarantee performance, increase efficiency and reduce costs for our customers. We are compliant with all major quality standards including ISO 9001, CE, RoHS, and more. To ensure consistently high product quality, we employ several quality inspection procedures during manufacturing.

Every Basler camera is subjected to exhaustive optical and mechanical tests before leaving the factory. We have developed a unique combination of optics, hardware, and software tools that can quickly and efficiently calibrate a camera and measure its performance against a set of standard performance criteria. Regardless of what technology or camera model you choose you can be assured of consistent performance.

3-Year Warranty

Basler offers a 3-year warranty for our cameras. We make this unprecedented promise because we have unparalleled confidence in our products. We continually reinvest in research, development and superior manufacturing capabilities so that our customers can fully rely on the products we manufacture.

About Basler

Founded in 1988, Basler is a leading global manufacturer of high quality digital cameras for industrial, medical, traffic and video surveillance applications. The company employs more than 400 people at its headquarters in Ahrensburg, Germany and subsidiaries in the United States and Asia.

Basler's portfolio of products offers customers the vision industry's widest selection of industrial and network cameras. Today it includes some 300 models – and it's still growing. We're committed to developing technology that drives business results for our customers: cameras that are easy to use, easy to integrate, and deliver an exceptional price/performance ratio.



©Basler AG, No. 11, 01/2014

Basler AG Germany, Headquarters

Tel. +49 4102 463 500 Fax +49 4102 463 599 sales.europe@baslerweb.com

www.baslerweb.com

China (Shanghai)

Tel. +86 21 6230 2160 Fax +86 21 6230 0251 sales.china@baslerweb.com

USA

Tel. +1 610 280 0171 Fax +1 610 280 7608 sales.usa@baslerweb.com

China (Shenzhen)

Tel. +86 181 2395 6667 Fax +86 21 6230 0251 sales.china@baslerweb.com

Singapore

Tel. +65 6367 1355 Fax +65 6367 1255 sales.asia@baslerweb.com

Idiwaii

Tel. +886 3 558 3955 Fax +886 3 558 3956 sales.taiwan@baslerweb.com



Tel. +82 70 7136 3114 Fax +82 70 7016 2705 sales.korea@baslerweb.com

